

#### **Paver Sizes & Specifications**

**City Line Pavers** are manufactured with chamfered edges and spacer lugs. Other options are chamfered edge with no lugs, and straight edge. 8" x 8" units and ADA compliant units are also available. Two different size options are available. Standard size 2-1/4" thickness x 4" width x 8" length to meet ASTM C 902-11 pedestrian & light traffic paving brick specifications or Jumbo size 2-3/4" thickness x 4" width x 8" length to meet ASTM C 1272-11, Type F or Type R, standard specification for heavy vehicular paving brick. Lugs are not available on 8" x 8" or ADA Pavers.

**Belcrest line** of paving brick is available in Modular size, 2-1/4" thickness x 3-5/8" width x 7-5/8" length. These paving brick meet ASTM C 902-11 pedestrian and light traffic paving brick specifications.

**Crestline Pavers** are available in 3 sizes. 2-1/4" thickness x 4" width x 8" length, 2-3/4" thickness x 4" width x 8" length & 2-1/4" thickness x 8" width x 8" length. These brick meet ASTM C 902-11 (Pedestrian & Light Traffic) & ASTM C 1272-11 (Heavy Vehicular) paving brick specifications and are available in Dutch Chamfered Edge only.

**Pawnee & Pawnee Red Pavers** are available in Standard size 2-1/4" thickness x 4" width x 8" length and meet ASTM C 902-11 specifications. Also available in 2-3/4" thickness to meet ASTM C 1272-11 specifications - available in square edge only. 2-1/4" x 8" x 8" and 2-1/4" x 4" x 12" sizes are also available – square edge only.

**470-479 Dark Range Pavers** are available in several sizes. 1-1/8" thickness x 3-5/8" width x 7-5/8" length, smooth texture; 2-1/4" thickness x 3-5/8" width x 7-5/8" length, smooth or wire-cut texture; and 2-1/4" thickness x 4" width x 8" length, smooth or wire-cut texture. These brick meet ASTM C 902-11 specifications. Also available in 2-3/4" thickness to meet ASTM C 1272-11 specifications – available in square edge only. 2-1/4" x 8" x 8" and 2-1/4" x 4" x 12" sizes are also available – square edge only.

**Ebony Black & Madrid Blend Pavers** are available in 2 sizes. 1-1/8" thickness x 3-5/8" width x 7-5/8" length and 2-1/4" thickness x 3-5/8" width x 7-5/8" length. These brick meet ASTM C 902-11 specifications. Also available in 2-3/4" thickness to meet ASTM C 1272-11 specifications – available in square edge only. 2-1/4" x 8" x 8" and 2-1/4" x 4" x 12" sizes are also available – square edge only.

Belden Brick makes pavers as standard items in several extruded and soft mud varieties. In addition to stock items, we can manufacture paving brick to match or complement nearly every range of face brick we produce. Contact your local Belden distributor for specific applications.

For installation information and technical assistance on paving brick applications please refer to the Brick Industry Associations website at www.gobrick.com and click on the technical notes section. Technical Notes 14 and 14A will provide you with assistance in applications and materials.



## **CITY LINE PAVERS**

BELDEN PAVERS ARE LASTING, DURABLE AND TIMELESS













CHESTNUT HILL FULL RANGE






















AVAILABLE IN CHAMFERED WITH LUGS, CHAMFERED EDGE AND STRAIGHT EDGE.







#### 8" X 8" CITY LINE PAVERS

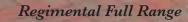


Landmark Gray, Sienna Blend, Lighthouse Gray & Admiral Red














Express your vision of comfortable living with brick pavers. Brick walks, patios and driveways add character, charm and color permanence no other paving material can match.

Brick pavers are also easy to install, whether you hire a contractor or do it yourself. Regardless of the application, a highly stable and durable paving project requires proper installation.

Belden Brick manufactures both extruded and molded pavers which, due to their low water absorption and high compressive strength, perform exceptionally well in a variety of applications. The type of paver you choose will depend on the aesthetics of your design scheme.

ZINFALMINE LAND



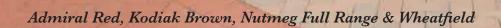
The Belden Brick Company offers several custom options in pavers to

and design enhancements to make


enhance your projects appearance. We

can provide various sizes, colors, textures

corporate logos, symbols, and messages stand out as a focal point. Contact The Belden Brick Company for assistance in creating timeless beauty and customer







# **BEEHIVE PAVERS**

BELDEN BRICK OFFERS A VARIETY OF CLAY PAVERS TO MEET ANY DISCRIMINATING TASTE

**DISTRIBUTOR NETWORK** – With nearly 250 distributors across the country, Belden Brick regional sales managers and our service and production personnel are available to help you select and receive a quality product that will last for many years to come.



EBONY BLACK PAVER














PAWNEE PAVER



## **CRESTLINE PAVERS**

DESIGN FOR THE FUTURE WITH A TRADITIONAL FAVORITE FROM THE PAST.





Crestline Pavers offer our unique Dutch Chamfered Edge unlike any other clay paver in the industry.

CRANBERRY



CRABAPPLE

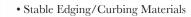
SANDHILLS

SALMON RUN



The basic components necessary for a successful paving project include:





• Well Compacted Base

• 1" Bedding Course



• Jointing Sand

• Brick Pavers





Whether employed in Colonial, Classical, Modern or Contemporary projects, Belden

pavers are keeping pace with the latest design trends. From town squares and streets to commercial and residential buildings, brick paving is ideal for enhancing or complementing private and public spaces.

OUTERBANKS




GEORGIAN





VICTORIAN

Due to printing limitations and lighting variations, the color may vary from the actual brick. We recommend viewing brick samples prior to selection. See your authorized Belden Brick dealer.





Crabapple









### **BELCREST PAVERS**

















BELCREST 760

SANDMOLD PAVER